


# From Guatemala to Champaign-Urbana: A Global History of the Local Community

**Janice Jayes** 

**OLLI 2023** 

jjayes@ilstu.edu





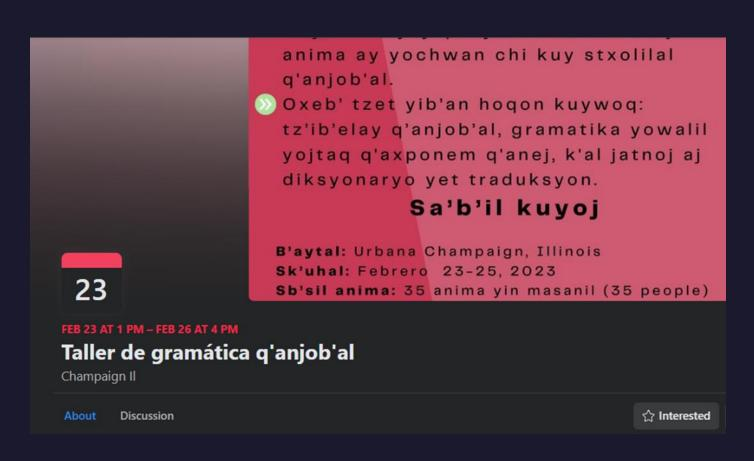
# Champaign Urbana Public Health District Informational Videos in Q'anjob'al



# Local Facebook Event, Feb. 23, 2023

 "Masanil anima chi awtelay yin Swaxaq wajanil kuyoj q'anjob'al. Chi chalay anima ay yochwan chi kuy stxolilal q'anjob'al. Oxeb' tzet yib'an hoqon kuywoq: tz'ib'elay q'anjob'al, gramatika yowalil yojtaq q'axponem q'anej, k'al jatnoj aj diksyonaryo yet traduksyon.


You are all invited to attend the Eighth workshop on the study of Q'anjob'al. It is open to all Q'anjob'al speakers interested in the language. The workshop will cover three topics: literacy in Q'anjob'al, grammatical topics for translation and dictionary building for translation



# WRFU Radio Hour in Q'anjob'al



Champaign Unit School Announcement on Covid-related changes



November 13, 2020 Q'anjob'al Announcement from Champaign Unit 4
Schools

## 2019 Snapshot

"Champaign County is home to one of the largest immigrant populations in Illinois outside of Chicagoland. In 2016, 1 in 10 county residents, 1 in 8 Champaign residents, and 1 in 5 Urbana residents were immigrants—joining our community from over 76 countries around the world"

23,000 immigrants in Champaign County (25,000 in US 2020 Census)



# New Americans in Champaign County

Snapshot of the Demographic and Economic Contributions of Immigrants in the County

YMCA of the University of Illinois 1001 South Wright Street Champaign, Illinois 61820 W: www.universityymca.org/welcome P: 217-337-1500





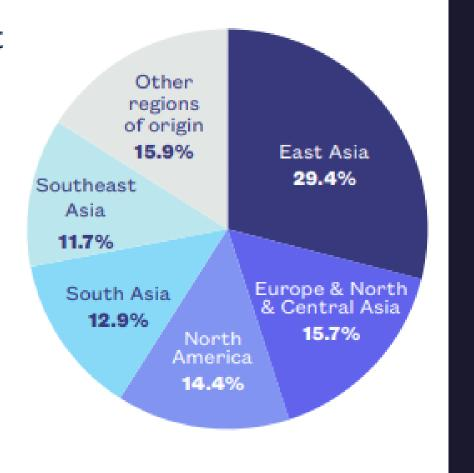




# Champaign County (NAWC Snapshot)

In 2016, the vast majority of the non-college student immigrant population\* came from:

East Asia	e.g., China, Korea, & Taiwan
Europe & North & Central Asia	e.g., United Kingdom & Germany
North America	e.g., Mexico & Canada
South Asia	e.g., India & Pakistan
Southeast Asia	e.g., Philippines & Vietnam



## How to measure the community? In the US?

- "Since the onset of the pandemic, remittances have increased—from USD 10.5 billion in 2019 to USD 11.3 billion in 2020 and 15.3 billion in 2021—providing critical support to recipients as the rest of the economy contracted. In fact, the scale of remittances to Guatemala in 2020 almost equaled all of the country's exports and far exceeded government revenue, and by 2021 had almost certainly surpassed both."
- Estimated 44% increase in migration from Western Highlands 2013-2020 (IOM)
- Estimated (US census) 1.2 million Guatemalan Americans 2020

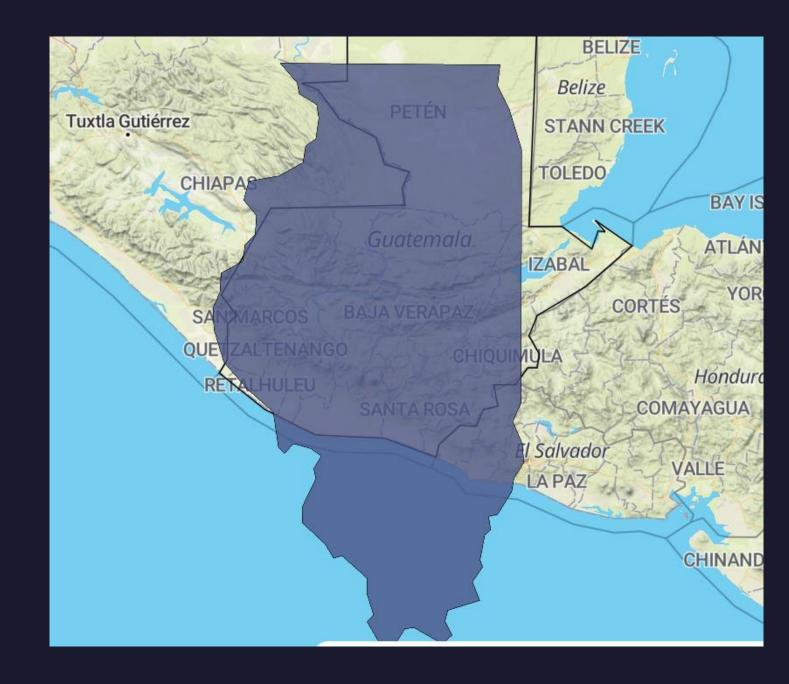
https://www.migrationpolicy.org/sites/default/files/publications/mpi-huehuetenango-report-eng\_final.pdf

## School Statistics Unit 4

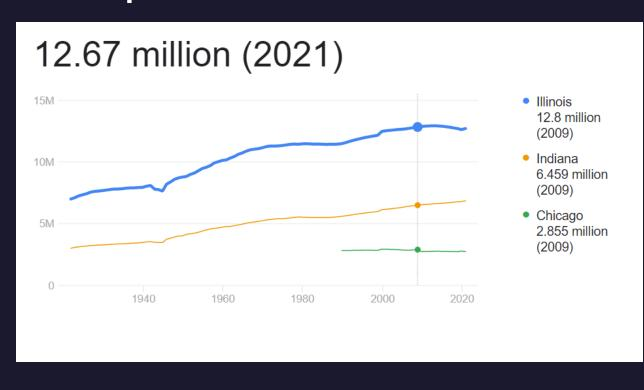


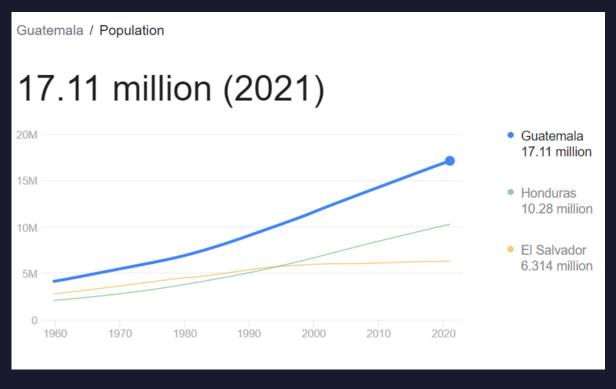
- https://projects.propublica.org/miseducation/district/1709420
- Non-white students (63%) make up between 40-88% of the student body at Unit 4 schools. (2015-6 school year)
- The schools measure "Hispanic" (11%) but these are self identifications that are often underreported.

Guatemala about 75% the area of Illinois. (108,000 sq Km to 145,000 sq km)



# Population of Illinois and Guatemala





# Guatemala City Metro Area Population 3 m. (2023)

Below: Rate of Growth over time



# Ethnic Diversity in Guatemala (2018)

50% of the population is "Mestizo" (mixed indigenous and European) sometimes termed "Ladino"

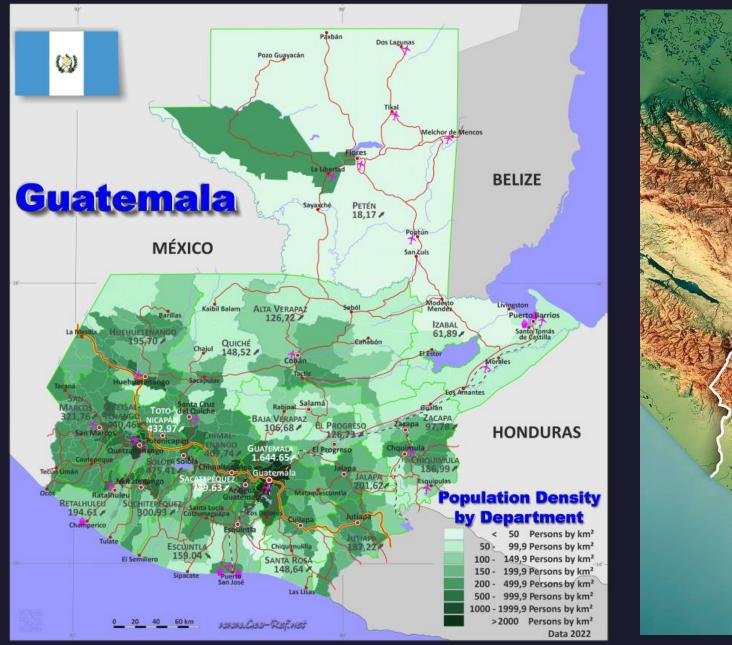
44% of the population is <u>Indigenous<sup>[2]</sup></u> and consist of 23 <u>Maya</u> groups (42%) and one non-Maya group (Xinca, 2%).

10% European Origins (German, Spanish...)

African descent 0.2%, Garifuna (mixed West and Central African, Island Carib, and Arawak) 0.1%, foreign 0.2% (2018 est.)

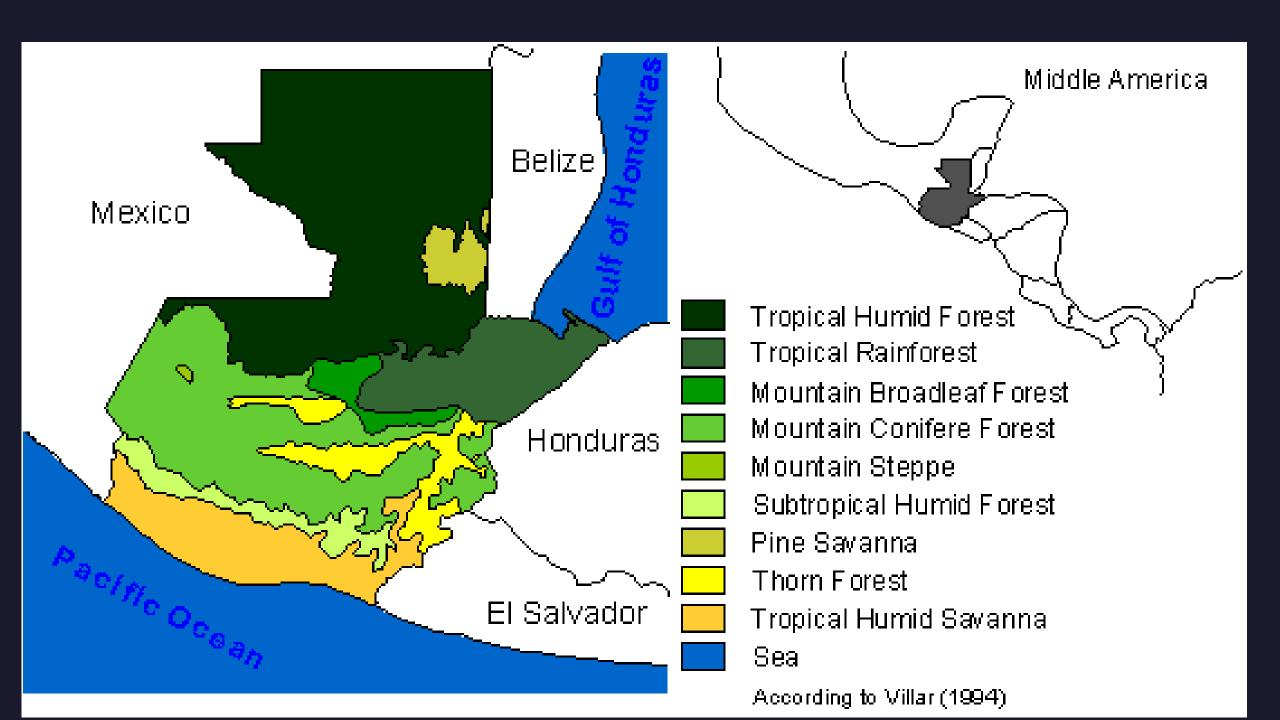








2022 population density. http://www.geo-ref.net/en/gtm.htm



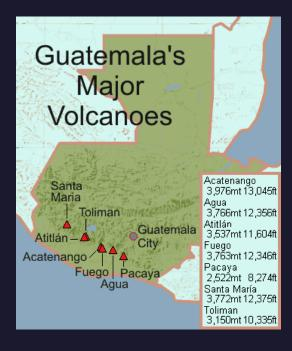
The Peten, or the northern Highlands

3-5% of the population





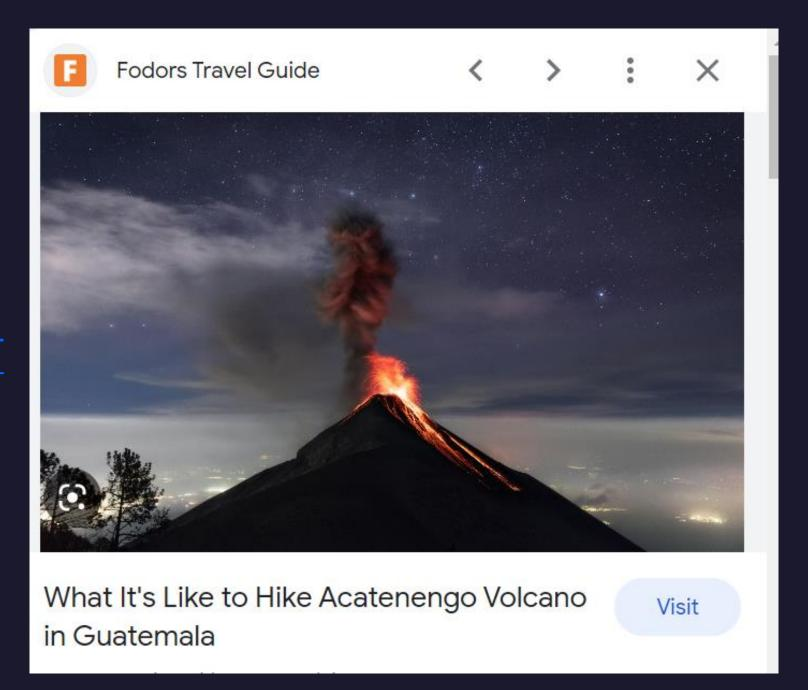




# The Volcano Belt

From Fodor's Travel site (2018 eruption)

https://www.youtu be.com/watch?v=T TwYAo0u6wg&t=5









Western
Highlands/
Cloud
Forests



24 Indigenous languages are spoken in Guatemala. Abut 50% of the population speak one as a primary or only language.

Q'anjob'al is the primary language in CU, although recent immigrants from El Estor speak Kekchi.

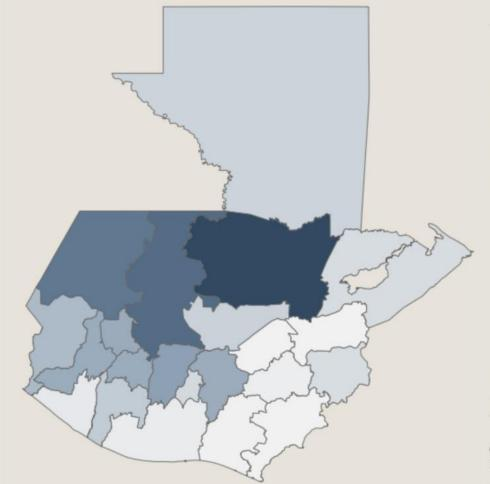
Speakers of Q'anjob'al in Guatemala: 200,000

Kekchi: 1.3 m (2010 ish figures)

https://translatorswithoutborders.org/mayan-languages-of-guatemala-interactive-en/

### Guatemala: Mayan languages map





#### # of speakers of Mayan languages

K'iche'	1,680,551
Q'eqchi'	1,370,007
Kaqchikel	1,068,356
Mam	842,252
Q'anjob'al	208,008
Poqomchi'	176,622
Achi	160,858
lxil	133,329
Ch'orti'	112,432
Tz'utujil	106,012
Chuj	91,393
Akateka	65,965
Jakalteko /Popti'	54,237
Poqomam	46,478
Chalchiteka	33,643
Sipakapense	17,373
Sakapulteka	12,938
Awakateka	12,543
Uspanteka	4,909
Mopan	3,360
Tektiteka	3,317
Itza'	2,926
Total	6,207,503

#### Guatemala population

14,901,286

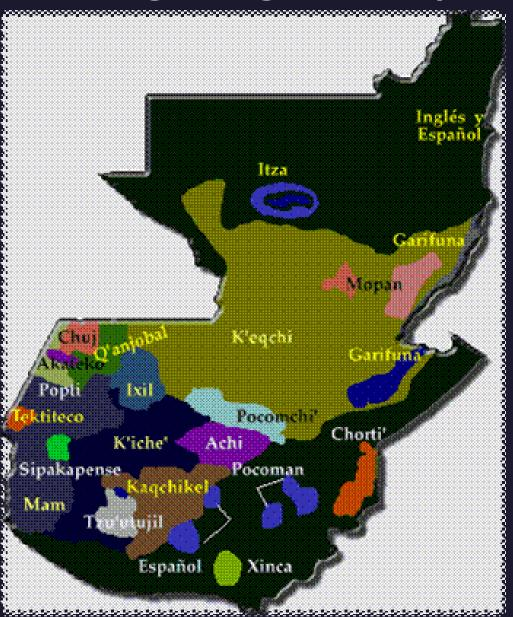
# Of Speakers of Mayan Languages

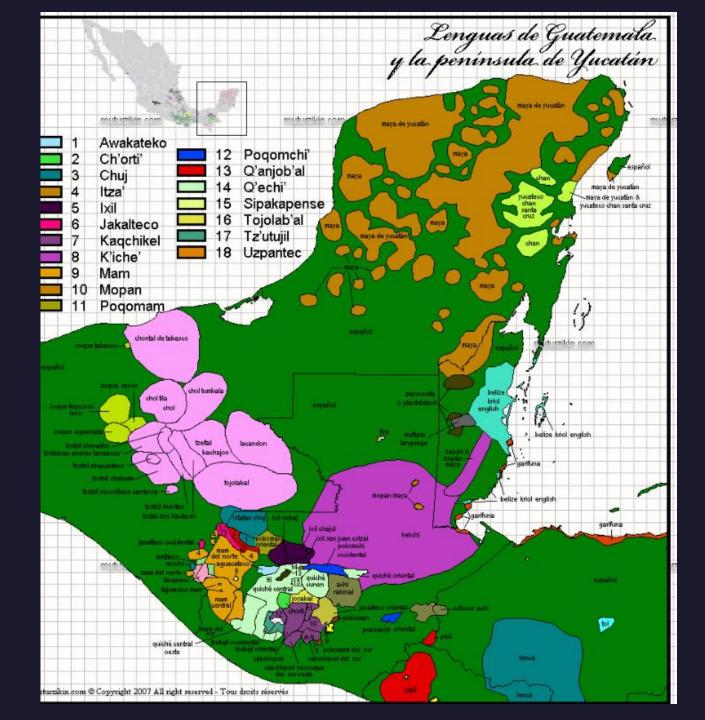
1,129,36



Show data source


# Language Maps





# The World According to Stratfor

https://www.youtube.com/watch?v=Dt8uBiL4LZg



## **Reading on the Local Guatemalan Community**

2021 article on Guatemalans in CU <a href="http://publici.ucimc.org/2021/11/the-border-we-build-every-day-guatemala-in-champaign-urbana/">http://publici.ucimc.org/2021/11/the-border-we-build-every-day-guatemala-in-champaign-urbana/</a>


2022 on Migration/Human rights in Guatemala http://publici.ucimc.org/2022/11/inguatemala-ethnic-cleansing-moves-from-the-village-to-the-courtroom/

2020 Portrait of local Q'anjob'al school aide July 2020 <a href="http://publici.ucimc.org/2020/07/mateos-story-connecting-with-the-twice-marginalized/">http://publici.ucimc.org/2020/07/mateos-story-connecting-with-the-twice-marginalized/</a>

2018 article on family local reunification case <a href="http://publici.ucimc.org/2018/11/after-four-months-in-detention-8-year-old-girl-reunited-with-family-in-c-u/">http://publici.ucimc.org/2018/11/after-four-months-in-detention-8-year-old-girl-reunited-with-family-in-c-u/</a>



2019 New American Welcome Center Snapshot of CU, <a href="https://universityymca.org/wp-content/uploads/2019/08/New-Americans-in-Champaign-County-Report-.pdf">https://universityymca.org/wp-content/uploads/2019/08/New-Americans-in-Champaign-County-Report-.pdf</a>



Vargas Llosa's 2021 novel is obsessed with the illusions of the coup.

Schlesinger and
Kinser are interested
in the
CIA/Eisenhower/Unit
ed Fruit Circle more
than the
Guatemalans.



### Bitter Fruit


The Story of the American Coup in Guatemala


By Stephen Schlesinger and Stephen Kinzer


Revised and Expanded Edition with Essays by John H. Coatsworth, Stephen Schlesinger and Stephen Kinzer, Richard A. Nuccio, and June Carolyn Erlick


The David Rockefeller Center Series on Latin American Studies, Harvard University

# Civil War years 1960s-90s









## Classic Guatemalan Literature and Film

